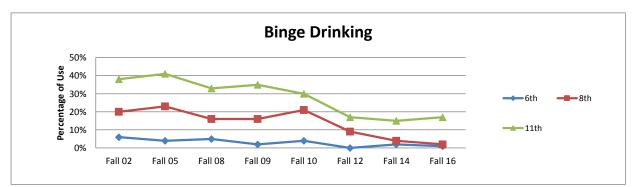
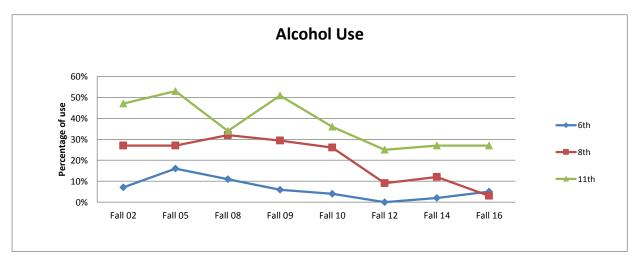
Iowa Youth Survey- Van Buren County

Van Buren County SAFE Coalition seeks to stimulate community involvement to promote responsible behaviors, among youth and adults leading to SAFE and healthy communities.

| During the last 30 days, on how many days did you have 5 (Binge Drinking at least or | | s of alcohol in | a row? |
|---|-----|-----------------|--------|
| | 6th | 8th | 11th |
| Fall 02 | 6% | 20% | 38% |
| Fall 05 | 4% | 23% | 41% |
| Fall 08 | 5% | 16% | 33% |
| Fall 09 | 2% | 16% | 35% |
| Fall 10 | 4% | 21% | 30% |
| Fall 12 | 0% | 9% | 17% |
| Fall 14 | 2% | 4% | 15% |
| Fall 16 | 1% | 2% | 17% |

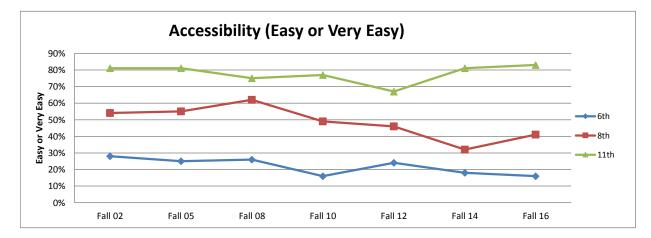


| During the last 30 days, have you had at least one drink | of alcohol (Yes | s)? Past 30 Da | y Use |
|--|-----------------|----------------|-------|
| | 6th | 8th | 11th |
| Fall 02 | 7% | 27% | 47% |
| Fall 05 | 16% | 27% | 53% |
| Fall 08 | 11% | 32% | 34% |
| Fall 09 | 6% | 29% | 51% |
| Fall 10 | 4% | 26% | 36% |
| Fall 12 | 0% | 9% | 25% |
| Fall 14 | 2% | 12% | 27% |
| Fall 16 | 5% | 3% | 27% |

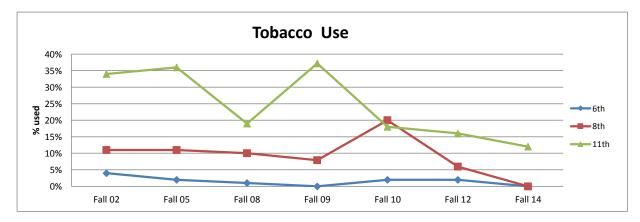


| Do you feel you are currently dependant on Alcohol (Yes) | | | |
|--|-----|-----|------|
| | 6th | 8th | 11th |
| Fall 02 | 3% | 4% | 7% |
| Fall 05 | 1% | 3% | 7% |
| Fall 08 | 4% | 2% | 4% |
| | - | | - |

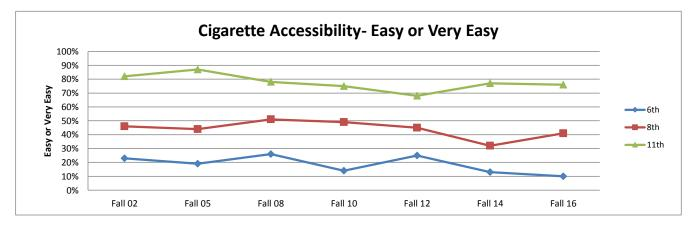
| In the community how hard would it be for kids under (Easy or Very Easy) | r 21 to get alco | holic beverage | es? |
|---|------------------|----------------|------|
| | 6th | 8th | 11th |
| Fall 02 | 28% | 54% | 81% |
| Fall 05 | 25% | 55% | 81% |
| Fall 08 | 26% | 62% | 75% |
| Fall 10 | 16% | 49% | 77% |
| Fall 12 | 24% | 46% | 67% |
| Fall 14 | 18% | 32% | 81% |
| Fall 16 | 16% | 41% | 83% |



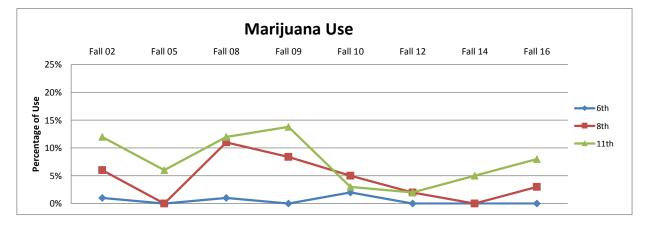
| In the past 30 days, on how many days have you smo | oked a cigarett | e? (at least on | ce) |
|--|-----------------|-----------------|------|
| | 6th | 8th | 11th |
| Fall 02 | 4% | 11% | 34% |
| Fall 05 | 2% | 11% | 36% |
| Fall 08 | 1% | 10% | 19% |
| Fall 09 | 0% | 8% | 37% |
| Fall 10 | 2% | 20% | 18% |
| Fall 12 | 2% | 6% | 16% |
| Fall 14 | 0% | 0% | 12% |
| Fall 16 | 0% | 2% | 11% |



| On how many of the last 30 days have you used smo | keless tobacco | o? (at least one | ce) |
|--|------------------|------------------|----------|
| | 6th | 8th | 11th |
| Fall 02 | 1% | 4% | 6% |
| Fall 05 | 2% | 2% | 7% |
| Fall 08 | 2% | 3% | 13% |
| Fall 10 | 0% | 5% | 9% |
| Fall 12 | 0% | 0% | 12% |
| Fall 14 | 0% | 1% | 15% |
| Fall 16 | 0% | 0% | 8% |
| In the community how hard would it be for kids under 18 to | o get cigarettes | s? (Easy or Ve | ry Easy) |
| | 6th | 8th | 11th |
| Fall 02 | 23% | 46% | 82% |
| Fall 05 | 19% | 44% | 87% |
| Fall 08 | 26% | 51% | 78% |
| Fall 10 | 14% | 49% | 75% |
| Fall 12 | 25% | 45% | 68% |
| Fall 14 | 13% | 32% | 77% |
| Fall 16 | 10% | 41% | 76% |



| During the last 30 days, on how many days have you us | sed marijuana | (at least one ti | me)? |
|---|---------------|------------------|------|
| | 6th | 8th | 11th |
| Fall 02 | 1% | 6% | 12% |
| Fall 05 | 0% | 0% | 6% |
| Fall 08 | 1% | 11% | 12% |
| Fall 09 | 0% | 8% | 14% |
| Fall 10 | 2% | 5% | 3% |
| Fall 12 | 0% | 2% | 2% |
| Fall 14 | 0% | 0% | 5% |
| Fall 16 | 0% | 3% | 8% |



| | marijuana? (E | asy or Very E | asy) |
|---|--|--|---|
| | 6th | 8th | 11th |
| Fall 02 | 10% | 33% | 58% |
| Fall 05 | 8% | 19% | 48% |
| Fall 08 | 12% | 31% | 46% |
| Fall 10 | 6% | 21% | 49% |
| Fall 12 | 6% | 32% | 49% |
| Fall 14 | 7% | 20% | 52% |
| Fall 16 | 5% | 24% | 56% |
| During the last 20 days how mony times have you shinns | | | L dava0 |
| During the last 30 days how many times have you skippe (at least once) | d or cut clas | ses on schoo | i days : |
| | 6th | 8th | 11th |
| Fall 02 | 10% | 9% | 15% |
| Fall 05 | 6% | 8% | 19% |
| Fall 08 | 10% | 13% | 22% |
| Fall 10 | 11% | 17% | 22% |
| Fall 12 | 8% | 14% | 7% |
| Fall 14 | 6% | 10% | 23% |
| Fall 16 | 23% | 10% | 23% |
| | 2070 | | 2070 |
| the past 30 days, how many days have you used Prescription | Medications t | hat were not | prescribed for |
| you by your doctor? (at least | | | |
| | 6th | 8th | 11th |
| Fall 05 | 1% | 2% | 4% |
| Fall 08 | 0% | 8% | 3% |
| Fall 10 | 0% | 6% | 6% |
| | | 0,0 | 3,3 |
| Fall 12 | 4% | 4% | 3% |
| Fall 12 Fall 14 | 4% 2% | 4% 3% | 3% 3% |
| Fall 14 | 2% on Medication | 3% | 3% |
| Fall 14 the past 30 days, on how many days have you used Prescription | 2% on Medication | 3% s (prescribed 8th | 3% |
| Fall 14 the past 30 days, on how many days have you used Prescription | 2% on Medication least once) | 3% s (prescribed | 3% by you docte |
| Fall 14 the past 30 days, on how many days have you used Prescription different from the directions? (at | 2% on Medication least once) 6th 0% 4% | 3% s (prescribed 8th | 3% by you docto 11th |
| Fall 14 the past 30 days, on how many days have you used Prescriptio different from the directions? (at Fall 10 | 2% on Medication least once) 6th 0% | 3% s (prescribed 8th 6% | 3% by you docto 11th 6% |
| Fall 14 the past 30 days, on how many days have you used Prescriptio different from the directions? (at Fall 10 Fall 12 | 2% on Medication least once) 6th 0% 4% | 3% s (prescribed 8th 6% 4% | 3% by you doct 11th 6% 3% |
| Fall 14 the past 30 days, on how many days have you used Prescription different from the directions? (at Fall 10 Fall 12 DFC Core Measures 2012 | 2% on Medication least once) 6th 0% 4% 3% 0% | 3% s (prescribed 8th 6% 4% 0% 1% | 3% by you docto 11th 6% 3% 6% 3% ent from the |
| Fall 14 the past 30 days, on how many days have you used Prescription different from the directions? (at Fall 10 Fall 12 DFC Core Measures 2012 Fall 14 In the past 30 days, on how many days have you used over the directions? (at least onc | 2% on Medication least once) 6th 0% 4% 3% 0% 0% | 3% s (prescribed 8th 6% 4% 0% 1% dication different 8th | 3% by you docto 11th 6% 3% 6% 3% 6% 3% ent from the 11th |
| Fall 14 the past 30 days, on how many days have you used Prescription different from the directions? (at Fall 10 Fall 12 DFC Core Measures 2012 Fall 14 In the past 30 days, on how many days have you used over the directions? (at least onc Fall 05 | 2% on Medication least once) 6th 0% 4% 3% 0% 0% e counter medication e c | 3% s (prescribed 8th 6% 4% 0% 1% dication different 8th 2% | 3% by you docto 11th 6% 3% 6% 3% 6% 3% ent from the 11th 8% |
| Fall 14 the past 30 days, on how many days have you used Prescription different from the directions? (at Fall 10 Fall 12 DFC Core Measures 2012 Fall 14 In the past 30 days, on how many days have you used over the directions? (at least onc Fall 05 Fall 08 | 2% on Medication least once) 6th 0% 4% 3% 0% 0% e counter medication conter conter medication conter conter medication conter conter | 3% s (prescribed 8th 6% 4% 0% 1% 1% dication different 2% 0% | 3% by you docto 11th 6% 3% 6% 3% ent from the 11th 8% 6% |
| Fall 14 the past 30 days, on how many days have you used Prescription different from the directions? (at Fall 10 Fall 12 DFC Core Measures 2012 Fall 14 In the past 30 days, on how many days have you used over the directions? (at least onc Fall 05 Fall 05 Fall 08 Fall 10 | 2% on Medication least once) 6th 0% 4% 3% 0% 0% e counter medication e counter medication e counter medication 2% 1% 4% | 3% s (prescribed 6% 4% 0% 1% dication different 8th 2% 0% 6% | 3% by you doctor 11th 6% 3% 6% 3% ent from the 11th 8% 6% 4% |
| Fall 14 the past 30 days, on how many days have you used Prescription different from the directions? (at Fall 10 Fall 12 DFC Core Measures 2012 Fall 14 In the past 30 days, on how many days have you used over the directions? (at least oncomparent of the directions? Fall 05 Fall 08 Fall 10 Fall 12 | 2% on Medication least once) 6th 0% 4% 3% 0% ecounter medication ce) 6th 2% 1% 4% 0% | 3% s (prescribed 6% 4% 0% 1% dication different 2% 0% 6% 2% | 3% by you doctor 11th 6% 3% 6% 3% ent from the 11th 8% 6% 2% |
| Fall 14 the past 30 days, on how many days have you used Prescription different from the directions? (at Fall 10 Fall 12 DFC Core Measures 2012 Fall 14 In the past 30 days, on how many days have you used over the directions? (at least onc Fall 05 Fall 05 Fall 08 Fall 10 | 2% on Medication least once) 6th 0% 4% 3% 0% 0% e counter medication e counter medication e counter medication 2% 1% 4% | 3% s (prescribed 6% 4% 0% 1% dication different 8th 2% 0% 6% | 3% by you doctor 11th 6% 3% 6% 3% ent from the 11th 8% 6% 4% |
| Fall 14 the past 30 days, on how many days have you used Prescription different from the directions? (at Fall 10 Fall 12 DFC Core Measures 2012 Fall 14 In the past 30 days, on how many days have you used over the directions? (at least oncomparent of the directions?) | 2% on Medication least once) 6th 0% 4% 3% 0% 0% e counter medication e counter medication (e) 6th 2% 1% 4% 0% 0% | 3% s (prescribed 6% 4% 0% 1% dication different 2% 0% 6% 2% | 3% by you docto 11th 6% 3% 6% 3% ent from the 11th 8% 6% 4% 2% |
| Fall 14 the past 30 days, on how many days have you used Prescription different from the directions? (at Fall 10 Fall 12 DFC Core Measures 2012 Fall 14 In the past 30 days, on how many days have you used over the directions? (at least onc Fall 05 Fall 05 Fall 08 Fall 10 Fall 12 | 2% on Medication least once) 6th 0% 4% 3% 0% 0% e counter men se) 6th 2% 1% 4% 0% 0% 0% | 3% s (prescribed 6% 4% 0% 1% dication differe 8th 2% 0% 6% 2% 0% | 3% by you docto 11th 6% 3% 6% 3% ent from the 11th 8% 6% 4% 2% 3% |
| Fall 14 the past 30 days, on how many days have you used Prescription different from the directions? (at Fall 10 Fall 12 DFC Core Measures 2012 Fall 14 In the past 30 days, on how many days have you used over the directions? (at least oncomposition of the directions? (at least oncomposition of the directions? (at least oncomposition of the directions?) Fall 05 Fall 10 Fall 12 Have you ever tried to kill your | 2% on Medication least once) 6th 0% 4% 3% 0% 0% ecounter medication 2% 1% 2% 1% 4% 0% 0% 0% self (Yes) 6th | 3% s (prescribed 8th 6% 4% 0% 1% 1% dication differe 8th 2% 0% 6% 2% 0% 8th | 3% by you docted 11th 6% 3% 6% 3% ent from the 11th 8% 6% 3% 11th 8% 6% 3% 11th 8% 6% 4% 2% 3% |
| Fall 14 the past 30 days, on how many days have you used Prescription different from the directions? (at Fall 10 Fall 10 Fall 11 DFC Core Measures 2012 Fall 14 In the past 30 days, on how many days have you used over the directions? (at least oncomparing the second secon | 2% on Medication least once) 6th 0% 4% 3% 0% e counter mer e) 6th 2% 1% 4% 0% 0% 0% 8th 8% | 3% s (prescribed 6% 4% 0% 1% dication differe 8th 2% 0% 6% 2% 0% 6% 2% 0% | 3% by you docted 11th 6% 3% 6% 3% 6% 3% 6% 3% 6% 3% 6% 3% 6% 3% 0 11th 8% 6% 4% 2% 3% 11th 16% |
| Fall 14 the past 30 days, on how many days have you used Prescription different from the directions? (at Fall 10 Fall 12 DFC Core Measures 2012 Fall 14 In the past 30 days, on how many days have you used over the directions? (at least oncomparent of the direct | 2% on Medication least once) 6th 0% 4% 3% 0% e counter mer e) 6th 2% 1% 4% 0% 0% 0% 8% 6% | 3% s (prescribed 6% 4% 0% 1% dication differe 8th 2% 0% 6% 2% 0% 6% 2% 0% | 3% by you doctor 11th 6% 3% 6% 3% 6% 3% ent from the 11th 8% 6% 4% 2% 3% 11th 8% 6% 11th 8% 6% 11th 8% 11th 8% 6% 11th 8% 11th 8% 11th 8% 16% 18% |
| Fall 14 the past 30 days, on how many days have you used Prescription different from the directions? (at Fall 10 Fall 12 DFC Core Measures 2012 Fall 14 In the past 30 days, on how many days have you used over the directions? (at least oncomparent of the direction? (at l | 2% on Medication least once) 6th 0% 4% 3% 0% 0% e counter medication 2% 1% 2% 1% 4% 0% 0% 0% 0% 0% 0% 0% 5elf (Yes) 6th 8% 6% 3% | 3% s (prescribed 6% 4% 0% 1% dication differe 3th 2% 0% 6% 2% 0% 6% 2% 0% 6% 2% 0% 6% 2% 0% | 3% by you doctor 11th 6% 3% 6% 3% ent from the 11th 8% 6% 3% 11th 8% 6% 11th 8% 6% 11th 8% 6% 11th 11th 16% 18% 11% |
| Fall 14 the past 30 days, on how many days have you used Prescription different from the directions? (at Fall 10 Fall 10 Fall 11 DFC Core Measures 2012 Fall 14 In the past 30 days, on how many days have you used over the directions? (at least oncome Fall 05 Fall 08 Fall 12 Have you ever tried to kill your Fall 02 Fall 02 | 2% on Medication least once) 6th 0% 4% 3% 0% e counter mer e) 6th 2% 1% 4% 0% 0% 0% 8% 6% | 3% s (prescribed 6% 4% 0% 1% dication differe 8th 2% 0% 6% 2% 0% 6% 2% 0% | 3% by you docto 11th 6% 3% 6% 3% 6% 3% ent from the 11th 8% 6% 3% 11th 8% 6% 11th 8% 6% 4% 2% 3% 11th 16% 18% |

Find the Full Report at: http://www.iowayouthsurvey.iowa.gov/images/2016_County_reports/89.Van%20Buren.pdf

Committed to making Van Buren County a SAFE (Substance Abuse Free Environment) place to live!